Date		Notes
Project		
Туре	Qty	

### **Features**

The open concave reflector is indirectly illuminated by LEDs creating a very smooth, glare free look.

LED optimized optics for smooth, efficient illumination.

Programmable driver for custom lumen packages.

0-10V dimming to 1% standard or Dim-to-Off.

DMX, Lutron and DALI protocols also available.

Sensor Ready for wireless Smart Lighting Solutions.

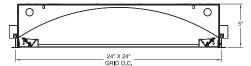
80/90CRI, Tunable White, RGBW & RGBWW.

Bios SkyBlue™ circadian solutions available.

Compatible with Armstrong® ceiling systems.

Declare Red List Approved.





# **Ordering Guide**









MODEL	OPTICS	CCT <sup>1</sup>	LUMENS <sup>2</sup>	SIZE	MOUNTING <sup>3</sup>	FINISH	OPTIONS
NASL-2821-D	DC			22			
NASL-2821-D Direct	DC = LED Optimized diffuse dust covers in an open reflector housing.	STATIC WHITE 27 = 2700K 30 = 3000K 35 = 3500K 40 = 4000K 50 = 5000K  BIOS SkyBlue Spectrally optimized circadian solutions.  TUNABLE WHITE (2700K-6500K) 2DIM10 = for 0-10V 2DMX = for DMX 2ESN = for Philips 2CAS = for Casambi 2LUT = for Lutron  DIM-TO-WARM DTW = Dim-to-Warm  RGB & WHITE RGB = RGB RGBW = RGBW RGBWW = RGBWW (2700K-6500K)	LO = 1770L (20W, 89LPW) SO = 2362L (27W, 87LPW) HO = 2950L (35W, 84LPW) CUSTOM Specify value < HO.	22 = 2x2	G = Grid 15/16" T-Bar  MG = Mini Grid 9/16" T-Bar  SG = Slot Grid  SGF = Slot Grid Flush  XG = Interlude  XGF = Interlude Flush  TGF = Tegular Flush 15/16" T-Bar  XGF = Tegular Flush 9/16" T-Bar  S = Surface F = Flange	W = White CC = Custom Color AMW = Anti-Microbial White	DIMMING DRIVERS  DIM10 = 0-10V (1%) Standard  DTO = 0-10V (Dim-to-Off)  DIMST = 0-10V Step Dimming  DIMSR = DALI Sensor Ready (5.0%)  DALI = DALI (5.0%)  DMX = DMX  LUTRON™ DIMMING DRIVERS  LDE1 = Hi-Lume 1% EcoSystem  LD2 = Digital 1% (DALI-2)  L3DA3W = Hi-Lume 1% 3-Wire  SENSORS & CONTROLS⁴  AVO = AVi-On Sensor  AWNS = Lutron Athena Sensor  ESN = EasySense Sensor  CAS = Casambi Wireless Control  EMERGENCY & OTHER⁵  EMC = Emergency Circuit  GTD = Generator Transfer Device  EPC4 = 4W Emergency Battery Pack  EPC6 = 6.5W Emergency Battery Pack  EPC10 = 10W Emergency Battery Pack  EPC12 = 12W Emergency Battery Pace  WIRING & OTHER  FWH = Flexible Wiring Harness  DWH = DMX Wiring Harness  FK22 = Flange Kit

<sup>&</sup>lt;sup>1</sup>All LED, BIOS, Tunable White, DTW, and RGB/W options and Ordering Codes page 2.

BAA letter of compliance available at www.dayolite.com.

<sup>&</sup>lt;sup>2</sup>Lumens at 80CRI, 3500K, SI lens. Photometry page 3.

<sup>&</sup>lt;sup>3</sup>See page 3 for all mounting options.

<sup>&</sup>lt;sup>4</sup>All Sensor & Control options page 2. Sensors remote mount only.

<sup>&</sup>lt;sup>5</sup>EPC6 is standard unless otherwise specified. EPC not for DMX drivers.

# O DAY-O-LITE

# LED, BIOS, Sensor & Control Ordering Codes

#### LED

#### Static White

30 = 3000K 80 CRI 35 = 3500K 80 CRI 40 = 4000K 80 CRI 50 = 5000K 80 CRI

927 = 2700K 90 CRI 930 = 3000K 90 CRI 935 = 3500K 90 CRI 940 = 4000K 90 CRI

# Tunable White

(2700K-6500K)

2DIM10 = 0-10V 80 CRI 2DMX = DMX 80 CRI 2CAS = Casambi Wireless 80 CRI 2ESN = Philips EasySense 80 CRI 2LUT = Lutron (LD2) 80 CRI

92DIM10 = 0-10V 90 CRI 92DMX = DMX 90 CRI 92CAS = Casambi Wireless 90 CRI 92ESN = Philips EasySense 90 CRI 92LUT = Lutron (LD2) 90 CRI

#### Dim-to-Warm<sup>2</sup>

DTW = 6500K-2700K 80 CRI 9DTW = 6500K-2700K 90 CRI

#### RGB/W<sup>3</sup>

RGB = RGB only RGB27 = RGB w/2700K RGB30 = RGB w/3000K RGB35 = RGB W/3500K RGB40 = RGB w/4000K RGB50 = RGB w/5000K RGBWW = RGB w/2700K-6500K

## Single Color

RED = Red BLU = Blue GRN = Green AMB = Amber

#### **BIOS SkyBlue**



BIOS SkyBlue biological technology brings the benefits of blue skies inside. BIOS SkyBlue is the only spectrally optimized circadian solution to target the region that drives wellness benefits including: increased alertness, enhanced productivity, better mood, and better sleep. More information may be found at www.bioslighting.com or by contacting Day-O-Lite directly. All options for 0-10V control.

#### **BIOS Biological Static**

For daytime applications. BIOS Static Biological LED features key BIOS SkyBlue (490nm) for maximum daytime circadian impact.

B30 = 3000K B35 = 3500K B40 = 4000K

### **BIOS Biological Dynamic White**

Designed to transition from daytime to evening in a dim-to-warm protocol. The daytime CCT includes full BIOS SkyBlue (490nm) for maximum daytime circadian impact, while the evening spectrum removes BIOS SkyBlue for minimal circadian stimulus after hours.

B30D = 3000K-2700K B35D = 3500K-3000K B40D = 4000K-3500K

### **BIOS Biological Tunable White**

Designed to transition from daytime to evening in a tunable white protocol. The daytime CCT includes full BIOS SkyBlue (490nm) for maximum daytime circadian impact, while the evening spectrum removes BIOS SkyBlue for minimal circadian stimulus after hours.

B30T = 3000K-2700K B35T = 3500K-2700K B40T = 4000K-2700K

#### **Sensors & Controls**

#### Sensors\*

AVO = Avi-On Occ/Day
AVM = Avi-On Occ (Microwave)
BNV = BubblyNet Occ/Day
ENC = Encelium Occ/Day
ENL = EnLighted Occ/Day/Temp
LEG = Legrand Occ/Day
ANW = Lutron Athena Occ/Day
VIVE = Lutron Vive Occ/Day
NLT = Acuity nLight Occ/Day
NXC = Current NX Occ/Day
ESN = Philips EasySense Occ/Day
WVL = Cooper WaveLinx Occ/Day

#### Wireless Control\*

CAS = Casambi

\*Sensors for remote mount only.

Sensors and control options to be commissioned wirelessly in the field by qualified controls personnel with applicable apps (by others).

## Other Options

Other sensor and wireless control options are available. Contact factory for details.

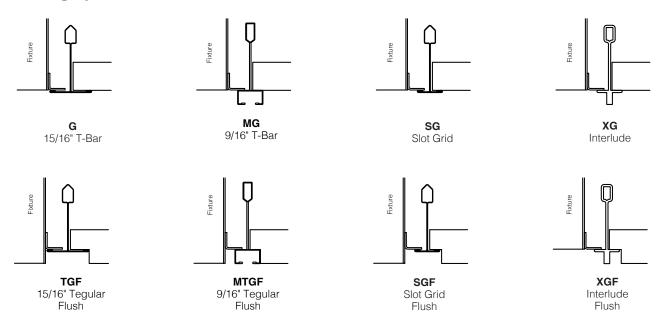
<sup>&</sup>lt;sup>1</sup>Tunable white may be controlled by a number of dimming protocols as shown.

<sup>&</sup>lt;sup>2</sup>Dim-to-Warm mimics incandescent dimming by warming the CCT from 6500K to 2700K as light levels are dimmed.

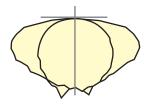
<sup>&</sup>lt;sup>3</sup>All RGB, RGBW and RGBWW options for DMX control (by others). 80 CRI standard.



# **Grid Mounting Options**



### **Photometry**



NASL-2821-D-DC-35-**LO**-22 CCT: 3500K WATTS: 20 LUMENS: 1770 LPW: 89 NASL-2821-D-DC-35-**SO**-22 CCT: 3500K WATTS: 27 LUMENS: 2362 LPW: 87 NASL-2821-D-DC-35-**HO**-22 CCT: 3500K WATTS: 35 LUMENS: 2950 LPW: 84

3500K @ 80CRI. 4'.

Use the following multipliers for other CCTs: 2700K x 0.96, 3000K x 0.98, 4000K x 1.02, 5000K x 1.03. IES files @ www.dayolite.com

### **Specifications**

CONSTRUCTION: 20 gauge CRS housing and internal components.

REFLECTOR: 20 gauge CRS finished in highly reflective baked white enamel with pre-finished reflective LED tray.

OPTICS: LED Optimized diffuse dust (DC) covers in an open reflector housing.

**LED:** Static white LED modules in 27/30/35/40 & 50K CCT, 80/90CRI. Lumen maintenance minimum  $L_{70}$ = 50,000 hours. 3 SDCM color consistency. BIOS SkyBlue, RGB, RGBW, Tunable White and Dim-to-Warm options available.

**DRIVER:** Driver is Class 2 AOC 0-10V to 1%, Dim-to-Off available. 120/277V input, PF > 90%, THD < 20 @ 120V. Additional dimming protocols available. All drivers prewired from factory for connection to control system (by others). Field replaceable.

**MOUNTING:** Standard installation is in an exposed inverted T-bar ceiling. Fixtures are supplied with four support brackets for additional support to T-bar. May also be installed in a plaster ceilings with flange kit or surface mounted.

FINISH: Housing and components finished in baked white enamel.

**CERTIFICATION:** cETLus listed conforming to UL STD. 1598 and certified to CSA STD C22.2 NO. 250.0. Suitable for dry & damp locations. Union Made in the United States of America, I.B.E.W, BAA compliant, Declare Red List Approved.

**LEGAL:** Day-O-Lite, a division of SCW Corporation. All rights reserved. The Day-O-Lite logo is a registered trademark of SCW Corporation. Day-O-Lite reserves the right to change specifications without notice for product improvement.