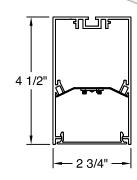


LED optimized optics for smooth, efficient illumination. Individual fixtures, continuous runs or custom patterns. Programmable driver for custom lumen packages. 0-10V dimming to 1% standard. Dim-to-off available. DMX, Lutron and DALI protocols also available. Sensor Ready for wireless Smart Lighting Solutions. 80/90CRI, Tunable White, RGBW & RGBWW. Advanced Color (RGBW) w/pixel control to 5". Bios SkyBlue™ circadian solutions available. Declare Red List Approved.











# **Ordering Guide**

MODEL	OPTICS	LED <sup>1</sup>	LUMENS <sup>2</sup>	SIZE	MOUNTING <sup>3</sup>	FINISH	OPTIONS
HXL-24-D	FL						
HXL-24-D Direct	FL = Flush Opal Acrylic (snap-in)	STATIC WHITE  27 = 2700K  30 = 3000K  35 = 3500K  40 = 4000K  50 = 5000K  BIOS SkyBlue Spectrally optimized circadian solutions.  TUNABLE WHITE (2700K-6500K) 2DIM10 = for 0-10V 2DMX = for DMX 2ESN = for Casambi 2LUT = for Lutron  DIM-TO-WARM (2700K-6500K) DTW = Dim-to-Warm  RGB + WHITE  RGB = RGB  RGBW = RGBW  RGBWW = RGBWW  ADVANCED COLOR  125mm incremental pixel color control for chase and animated effects.	22"  LO = 2975L (30W, 99LPW)  SO = 3966L (40W, 99LPW)  HO = 4955L (50W, 99LPW)  32"  LO = 4495L (45W, 100LPW)  SO = 5975L (60W, 100LPW)  HO = 7494L (75W, 100LPW)  42"  LO = 6066L (60W, 101LPW)  SO = 8084L (80W, 101LPW)  HO = 10,113L (100W, 101LPW)  CUSTOM  For custom lumens specify value < HO.	22 = 22" 32 = 32" 42 = 42" See page 3.	AC = Aircraft Cable PD = Pendant Stem S = Surface Mount	W = White CC = Custom Color AMW = Anti Microbial White	DIMMING DRIVERS  DIM10 = 0-10V (1%) Standard  DTO = 0-10V (Dim-to-Off)  DIMST = 0-10V Step Dimming  DIMSR = DALI (5.0%)  DALI = DALI (5.0%)  DMX = DMX  LUTRON™ DIMMING DRIVERS  LDE1 = Hi-Lume 1% EcoSystem  LD2 = Digital 1% (DALI-2)  L3DA3W = Hi-Lume 1% 3-Wire  SENSORS & CONTROLS⁴  AVO = Avi-On Sensor  AWNS = Lutron Athena Sensor  ESN = EasySense Sensor  CAS = Casambi Wireless Control  EMERGENCY⁵  EMC = Emergency Circuit  GTD = Generator Transfer Device  EPC4 = 4W Emergency Battery  EPC10 = 10W Emergency Battery  EPC12 = 12W Emergency Battery  WIRING & OTHER  FWH = Flexible Wiring Harness  DWH = DMX Wiring Harness

<sup>&</sup>lt;sup>1</sup>All LED, BIOS, Tunable White, DTW, and RGB/W options and Ordering Codes page 2.

<sup>&</sup>lt;sup>2</sup>Lumens at 80CRI, 3500K, FL lens. Photometry page 4.

<sup>&</sup>lt;sup>3</sup>See page 4 for mounting option details.

<sup>&</sup>lt;sup>4</sup>All Sensor & Control options page 2.

<sup>&</sup>lt;sup>5</sup>EPC6 is standard unless otherwise specified. EPC not for DMX drivers.

BAA letter of compliance available at www.dayolite.com.

# O DAY-O-LITE

## LED, BIOS, Sensor & Control Ordering Codes

#### **LED**

#### **Static White**

30 = 3000K 80 CRI 35 = 3500K 80 CRI 40 = 4000K 80 CRI 50 = 5000K 80 CRI

927 = 2700K 90 CRI 930 = 3000K 90 CRI 935 = 3500K 90 CRI 940 = 4000K 90 CRI

2DIM10 = 0-10V 80 CRI

#### Tunable White<sup>1</sup>

(2700K-6500K)

2DMX = DMX 80 CRI 2CAS = Casambi Wireless 80 CRI 2ESN = Philips EasySense 80 CRI 2LUT = Lutron (LD2) 80 CRI

92DIM10 = 0-10V 90 CRI 92DMX = DMX 90 CRI 92CAS = Casambi Wireless 90 CRI 92ESN = Philips EasySense 90 CRI 92LUT = Lutron (LD2) 90 CRI

#### Dim-to-Warm<sup>2</sup>

DTW = 6500K-2700K 80 CRI 9DTW = 6500K-2700K 90 CRI

#### RGB/W<sup>3</sup>

RGB = RGB only RGB27 = RGB w/2700K RGB30 = RGB w/3000K RGB35 = RGB W/3500K RGB40 = RGB w/4000K RGB50 = RGB w/5000K RGBWW = RGB w/2700K-6500K

## Single Color<sup>4</sup>

RED = Red BLU = Blue GRN = Green AMB = Amber

#### Advanced Color<sup>5</sup>

Advanced Color options combine RGB or RGBW with multi-pixel control for advanced chases, animated visual effects and other programmable scenes with 125mm pixel granularity.

ACRGB = RGB only AC27 = RGB w/2700K AC30 = RGB w/3000K AC40 = RGB w/4000K

## **BIOS SkyBlue**

BIOS SkyBlue biological technology brings the benefits of blue skies inside. BIOS SkyBlue is the only spectrally optimized circadian solution to target the region that drives wellness benefits including: increased alertness, enhanced productivity, better mood, and better sleep. More information may be found at www.bioslighting.com or by contacting Day-O-Lite directly. All options for 0-10V control.

#### **BIOS Biological Static**

For daytime applications. BIOS Static Biological LED features key BIOS SkyBlue (490nm) for maximum daytime circadian impact.

B30 = 3000K B35 = 3500K B40 = 4000K

#### **BIOS Biological Dynamic White**

Designed to transition from daytime to evening in a dim-to-warm protocol. The daytime CCT includes full BIOS SkyBlue (490nm) for maximum daytime circadian impact, while the evening spectrum removes BIOS SkyBlue for minimal circadian stimulus after hours.

B30D = 3000K-2700K B35D = 3500K-3000K B40D = 4000K-3500K

#### **BIOS Biological Tunable White**

Designed to transition from daytime to evening in a tunable white protocol. The daytime CCT includes full BIOS SkyBlue (490nm) for maximum daytime circadian impact, while the evening spectrum removes BIOS SkyBlue for minimal circadian stimulus after hours.

B30T = 3000K-2700K B35T = 3500K-2700K B40T = 4000K-2700K

#### Sensors & Controls

#### Sensors

AVO = Avi-On Occ/Day
AVM = Avi-On Occ (Microwave)
BNV = BubblyNet Occ/Day
ENC = Encelium Occ/Day
ENL = EnLighted Occ/Day/Temp
LEG = Legrand Occ/Day
ANW = Lutron Athena Occ/Day
VIVE = Lutron Vive Occ/Day
NLT = Acuity nLight Occ/Day
NXC = Current NX Occ/Day
ESN = Philips EasySense Occ/Day
WVL = Cooper WaveLinx Occ/Day

#### **Wireless Control**

CAS = Casambi

Sensors and control options to be commissioned wirelessly in the field by qualified controls personnel with applicable apps (by others).

#### **Other Options**

Other sensor and wireless control options are available. Contact factory for details.

<sup>&</sup>lt;sup>1</sup>Tunable white may be controlled by a number of dimming protocols as shown.

<sup>&</sup>lt;sup>2</sup>Dim-to-Warm mimics incandescent dimming by warming the CCT from 6500K to 2700K as light levels are dimmed.

<sup>&</sup>lt;sup>3</sup>All RGB, RGBW and RGBWW options for DMX control (by others). 80 CRI standard.

<sup>&</sup>lt;sup>4</sup>Single colors are constant voltage LEDs. Dimming requires ELV controller (by others).

<sup>&</sup>lt;sup>5</sup>White limited to 100L/ft.

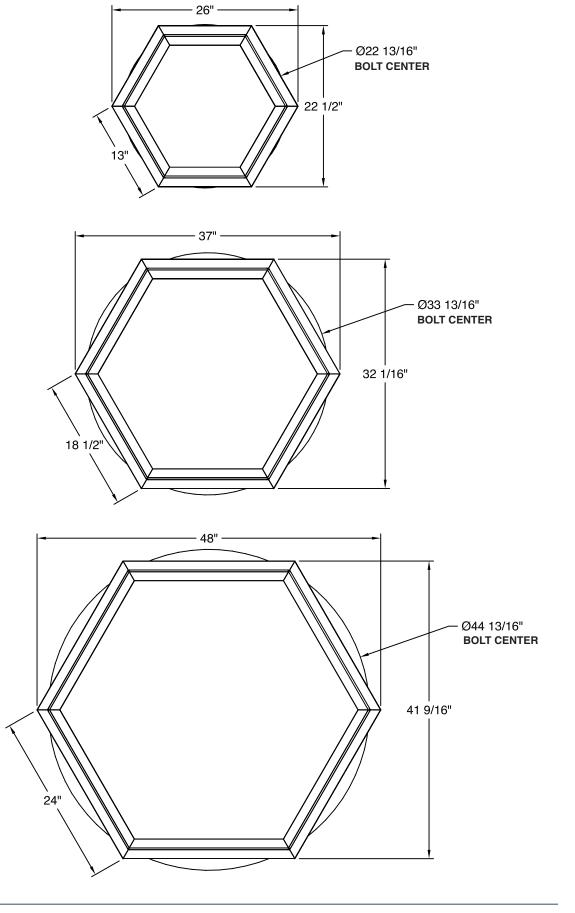


## **Dimensions**

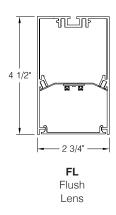
HXL-24-D 22"





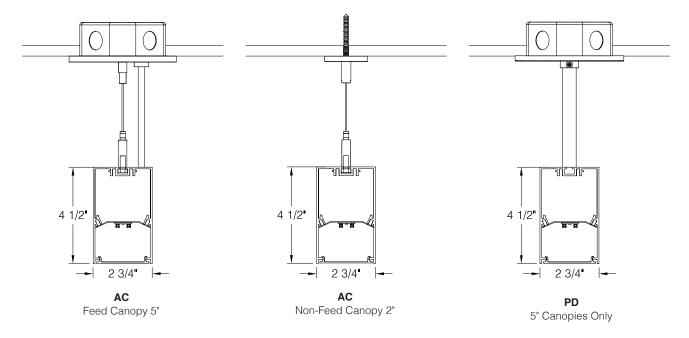


# **Optics**



# **Mounting**

Standard suspension options include adjustable self-locking aircraft cables (AC) and rigid pendant stems (PD). AC assembly is 48" x 1/16" with a 5" feed canopy and 2" suspension canopies. 60" 18 gauge power and 22 gauge dimming control SJT feed. PD assemblies are 5/6" dia. (or 3/8" IP) hollow stem for power feed (by others); 24" is standard. Consult factory for longer suspension lengths and other mounting options.



**AC-PF** = Replacement Power Feed w/cable Kit w/5" canopy.

AC-NF = Replacement Non/Feed Kit w/2" canopy.

Consult factory for custom lengths and either 5 or 6 wire power feeds.

# **Photometry**



SIZE	LO LUMENS	LO WATTS	LO LPW	SO LUMENS	SO WATTS	SO LPW	HO LUMENS	HO WATTS	HO LPW
22"	2975	30	99	3966	40	99	4955	50	99
32"	4495	45	100	5975	60	100	7494	75	100
42"	6066	60	101	8084	80	101	10,113	100	101

3500K @ 80CRI, 100% direct distribution, FL lens. Use the following multipliers for other CCTs: 2700K x 0.96, 3000K x 0.98, 4000K x 1.02, 5000K x 1.03. IES files @ www.dayolite.com



## **Specifications**

CONSTRUCTION: Extruded aluminum housing w/aluminum end caps. Steel internal components.

REFLECTOR: Die-formed steel finished in highly reflective baked white enamel with pre-finished reflective LED tray.

**OPTICS:** LED optimized snap-in opal acrylic Flush lens direct.

**LED:** Static white LED modules in 27/30/35/40 & 50K CCT, 80/90CRI. Lumen maintenance minimum  $L_{70}$ = 50,000 hours. 3 SDCM color consistency. BIOS SkyBlue, RGB, RGBW, Tunable White and Advanced Color options available. Field replaceable.

**DRIVER:** Standard driver is Class 2 AOC 0-10V to 1%, 120/277V input, PF > 90%, THD < 20 @ 120V. Additional dimming protocols available. Drivers prewired from factory for connection to control system (by others); field replaceable.

**MOUNTING:** Standard options include adjustable self-locking aircraft cables (AC), and rigid pendant stems (PD). AC assembly is 48" x 1/16" with a 5" feed canopy and 2" suspension canopies. 18 gauge power and 22 gauge dimming control SJT feed. PD assemblies are 5/8" dia. (or 3/8" IP) hollow stem for power feed by others, 24" is standard. May also be surface ceiling mounted.

FINISH: Housing and components finished in baked white enamel. Canopies and pendant stems are white enamel unless otherwise specified.

**CERTIFICATION:** cETLus listed conforming to UL STD. 1598 and certified to CSA STD C22.2 NO. 250.0. Suitable for dry & damp locations. Union Made in the United States of America, I.B.E.W, BAA compliant, Declare Red List Approved.

**LEGAL:** Day-O-Lite, a division of SCW Corporation. All rights reserved. The Day-O-Lite logo is a registered trademark of SCW Corporation. Day-O-Lite reserves the right to change specifications without notice for product improvement.